Oak Park Unified

Explore the performance of Oak Park Unified under California's Accountability System.

Due to the COVID-19 pandemic, state law allows the 2022 Dashboard to only display the most current year of data (also known as Status). For this year only, performance levels will be reported using one of five Status levels (ranging from Very High, High, Medium, Low, and Very Low) for state measures. Please note that the Status levels associated with the Chronic Absenteeism and Suspension Rate Indicators are reversed (ranging from Very Low, Low, Medium, High, and Very High). Information regarding this year's Dashboard data is available within the Dashboard Communications Toolkit.

















Implementation of Academic Standards

Parent and Family Engagement

Local Climate Survey

STANDARD MET

Access to a Broad Course of Study

District Details

NAME

Oak Park Unified

ADDRESS

5801 Conifer Street Oak Park, CA 91377-1002

WEBSITE

http://www.opusd.org

GRADES SERVED P-12

OAK PARK UNIFIED

Explore information about this district's student population.

Enrollment

4,310

Socioeconomically Disadvantaged

12.2%

English Learners

4.6%

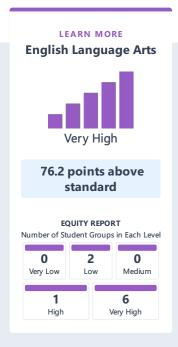
Foster Youth

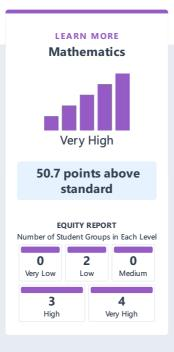
0%

OAK PARK UNIFIED

Academic Performance

View Student Assessment Results and other aspects of school performance.









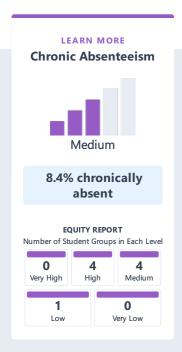
Local Indicators

Implementation of Academic Standards

STANDARD MET

Academic Engagement

See information that shows how well schools are engaging students in their learning.





Local Indicators




OAK PARK UNIFIED

Conditions & Climate

View data related to how well schools are providing a healthy, safe and welcoming environment.





Local Indicators

Basics: Teachers,
Instructional Materials,
Facilities

STANDARD MET

Parent and Family
Engagement
STANDARD MET

